NORDECON

Investor presentation

3m 2016



Nordecon overview



Nordecon in brief

KEY FACTS

- Nordecon is a group of construction companies whose core business is construction project management and general contracting in the buildings and infrastructures segment
- Geographically the Group operates currently in Estonia, Ukraine, Finland and Sweden. The parent of the Group is Nordecon AS, a company registered and located in Tallinn, Estonia. In addition to the parent company, there are more than 10 subsidiaries in the Group
- Currently Nordecon employs over 650 people
- Since 18 May 2006, the company's shares have been quoted in the main list of the NASDAQ OMX
 Tallinn Stock Exchange



Nordecon in brief

VISION: To be the preferred partner in the construction industry for customers, subcontractors and employees.

MISSION: To offer our customers building and infrastructure construction solutions that meet their needs and fit their budget and thus help them maintain and add value to their assets.

SHARED VALUES:

Professionalism

We are professional builders – we apply appropriate construction techniques and technologies and observe generally accepted quality standards. Our people are results-oriented and go-ahead; we successfully combine our extensive industry experience with the opportunities provided by innovation.

Reliability

We are reliable partners – we keep our promises and do not take risks at the expense of our customers. Together, we can overcome any construction challenge and achieve the best possible results.

Openness

We act openly and transparently. We observe best practice in the construction industry and uphold and promote it in society as a whole.

Employees

We inspire our people to grow through needs-based training and career opportunities consistent with their experience. We value our employees by providing them with a modern work environment that encourages creativity and a motivation system that fosters initiative.



Strategic agenda for 2016-2020

Business activities until 2020

- The Group will grow, mostly organically, with a focus on more efficient use of its existing resources.
- In Estonia, we will compete in both the building and the infrastructure construction segments.
- Our Estonian entities will be among their segments' market leaders.
- In Sweden, we will focus on general contracting in Stockholm and the surrounding area.
- In Finland, we will focus on general contracting and concrete works in Helsinki and the surrounding area.
- In Ukraine, we will focus on general contracting primarily in Kiev and the surrounding area.

Investor Presentation



Strategic agenda for 2016-2020

Employees until 2020

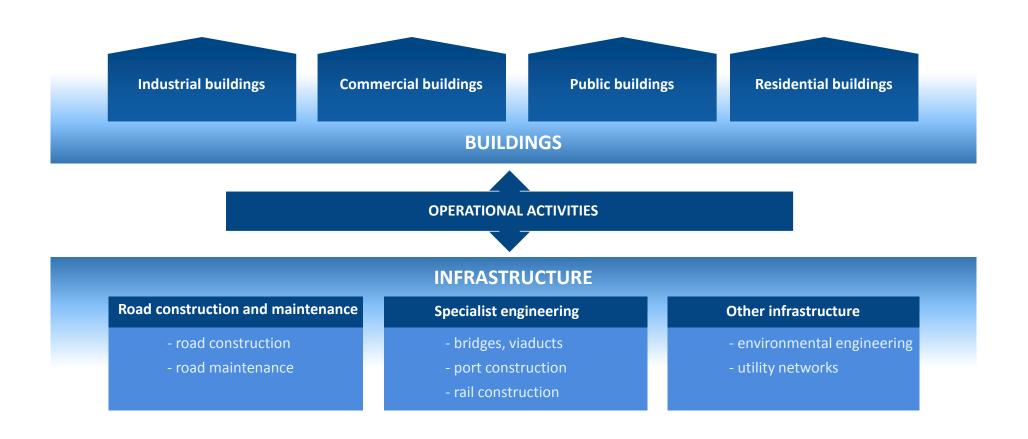
- We expect the TRI*M Index, which reflects employee satisfaction and commitment, to improve across the Group by 3 percentage points per year on average.
- We value balanced teamwork where youthful energy and drive complement long-term experience.
- We will recognise employees that are dedicated and responsible and contribute to the Group's success.
- We expect to raise operating profit per employee to at least 12 thousand euros.

Financial targets until 2020

- Revenue will grow at least 10% per year.
- The contribution of foreign markets will increase to 25% of revenue.
- Our own housing development revenue will account for at least 5% of our Estonian revenues.
- Operating margin per year will be consistently above 3%.
- On average, at least 30% of profit for the year will be distributed as dividends.
- Return on invested capital (ROIC) will average 13%.



Business model





Group's strengths

- An organisation with shareholders oriented towards long-term profitable growth
- A flexible, horizontally integrated business model across the Group
- Experienced management
- Professional and loyal employees
- Relative conservatism in risk-taking
- Selected support services centralised group wide (e.g. IT, legal) to streamline costs
- Revenue base aimed at dividing activities between buildings and infrastructure segments equally to minimise volume risk
- Group covers all main sub-segments in the construction markets

Core Competencies

Road construction and Environmental Other infrastructure maintenance construction

Other infrastructure commercial buildings development



Nordecon financial information and key facts

3m 2016



Period in brief

- Nordecon's revenues for the first quarter of 2016 totalled 27,731 thousand euros, a roughly 2% increase on the 27,113 thousand euros generated in the same period last year.
- Gross margin increased as compared to previous period (4.2% vs 1.5%), improving the operating margin (-0.8% vs -2.8%). The profit was generated by the Buildings segment which raised its gross margin from 6% to 11%. The results of the Infrastructure segment remained expectedly modest.
- Administrative expenses in general remained under control at 3.4% (12 months rolling) to revenue (2015: 3.4%) and are well below the strategic target of 4%.
- The loss is mainly attributable to the fact that during the winter season there is a lack of operations that could be performed with own resources (major earthworks) and, thus, a large share of the Infrastructure segment's fixed costs remains uncovered.
- At 31 March 2016, the Group's order book stood at 120,702 thEur, a roughly 66% increase as compared to the balance of 12 months ago.
- In the light of order book growth and developments in our chosen markets, we forecast volume growth for 2016.

Investor Presentation



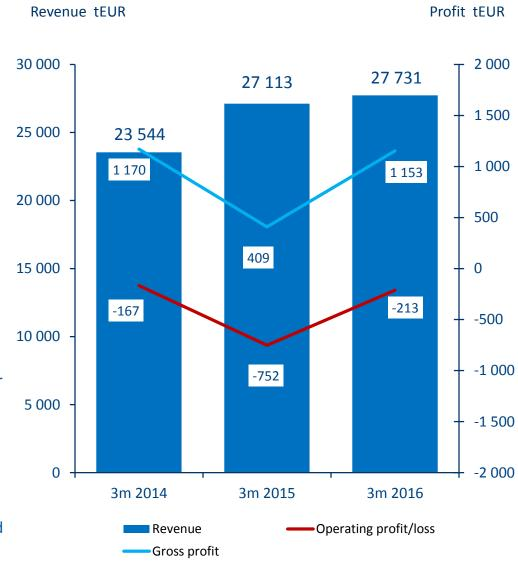
Key figures / ratios

Figure / Ratio	3m 2016	3m 2015
Revenue (tEUR)	27,731	27,113
Revenue growth/decrease, %	2.3%	15.2%
Net profit (tEUR)	-409	-1,354
Gross margin, %	4.2%	1.5%
EBITDA margin, %	0.8%	-1.1%
Net margin, %	-1.5%	-5.0%
Earnings per share (EUR)	-0.02	-0.04
Equity ratio, %	40.5%	38.8%
Administrative expenses to revenue (12 months rolling)	3.6%	3.4%



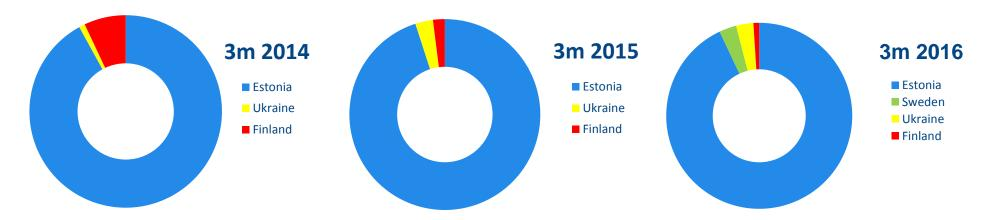
Revenue and profit

- Revenue increase in the Buildings segment (12%) has been affected by the expansion in public buildings and apartment buildings sub-segments.
- Revenue decrease in the Infrastructure segment (-44%) resulted from the fall in revenues in road construction and maintenance sub-segment.
- Profit margins improved considerably in the Buildings segment and weakened in the Infrastructure segment where typically for the first quarter part of the fixed costs remain uncovered.
- In the first quarter the Group's gross margin rose to 4.2% compared with 1.5% a year earlier.
- The Group's administrative expenses for the three months of 2016 totalled 1.29 mEur, which is 16.5% higher than a year ago (2015: 1.11 mEur) due to expansion to the Swedish market.
- Generally, in the Infrastructure segment, the expected recovery has not materialized and launches of new projects have mostly been deferred. In the Buildings segment, bidding activity is relatively high but the prices of most new contracts do not cover the risks involved and instigate caution.





Revenue by geographic regions



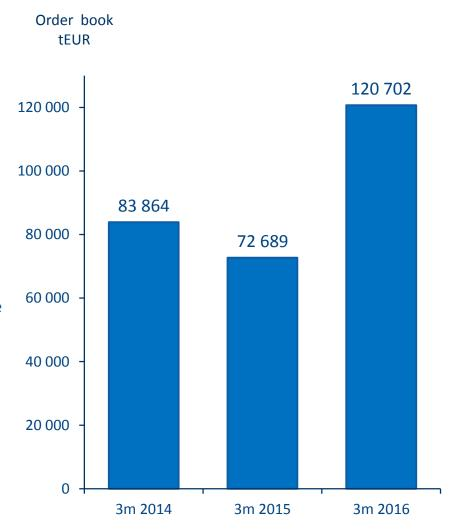
	3m 2014	3m 2015	3m 2016
Estonia	92%	95%	93%
Sweden	0%	0%	3%
Ukraine	1%	3%	3%
Finland	7%	2%	1%

- In the first quarter of 2016, Nordecon earned around 7% of its revenue outside Estonia compared with 5% in the same period last year.
- The contribution of the Ukrainian market where we are performing two large building construction contracts has stabilised.
- Revenues generated in Sweden where we are building a five-storey apartment building have levelled with those earned in Ukraine.
- Finnish revenues result from concrete works in the building construction segment.
- Geographical diversification of the revenue base is a consciously deployed strategy by which we mitigate the risks resulting from excessive reliance on a single market.



Order book

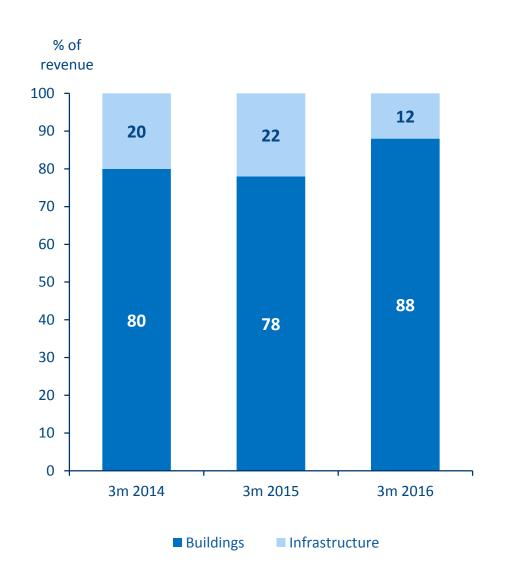
- At 31 March 2016, the Group's order book stood at 120,702 thousand euros, a 66% increase year over year. Order books grew in both the Buildings and the Infrastructure segment.
- Compared with a year earlier, the order book of the Buildings segment grew by around 87%. Major growth was posted in all sub-segments except commercial buildings whose order book contracted by around 70%.
- Compared with a year earlier, the order book of the Infrastructure segment grew by around 32%. The rise was mainly underpinned by growth in the road construction subsegment, which was supported by the contracts secured for the performance of road maintenance services.
- Buildings segment orders continuously exceed infrastructure ones (70% and 30% resp.). This structure likely to remain for 2016 as well thus resulting in decreased revenue in infrastructure segment.
- In an environment of stiff competition, we pursue the policy of avoiding unjustified risks that could realize on the execution of contracts and have an adverse impact on our performance.
 Instead, we prefer to keep costs under control and focus on projects with positive prospects.





Revenue distribution by segments

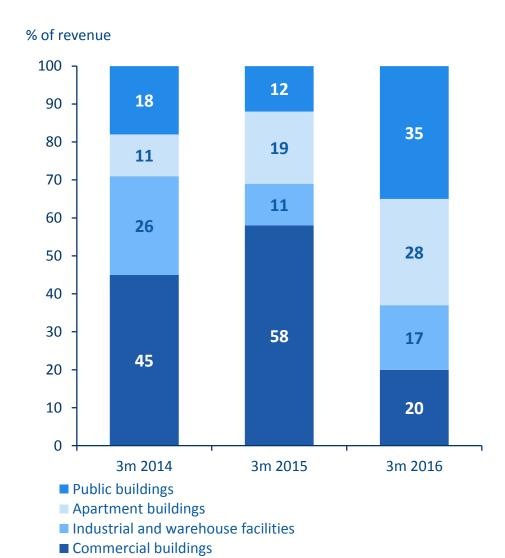
- We strive to maintain the revenues of our operating segments – Buildings and Infrastructure – in balance as this helps disperse risks and provides better opportunities for continuing construction operations also in stressed circumstances where one segment experiences noticeable shrinkage.
- However, the overall decrease of EU backed public investments to infrastructure led to sharp decrease of infrastructure segment revenue.
- The revenues of the Buildings segment grew +12% as anticipated while those of the Infrastructure segment decreased -44%.
- The overall downturn in infrastructure construction also left its mark on our revenue structure.
- Structure likely to remain at this in 2016 as order book similarly structured.





Revenue distribution – buildings

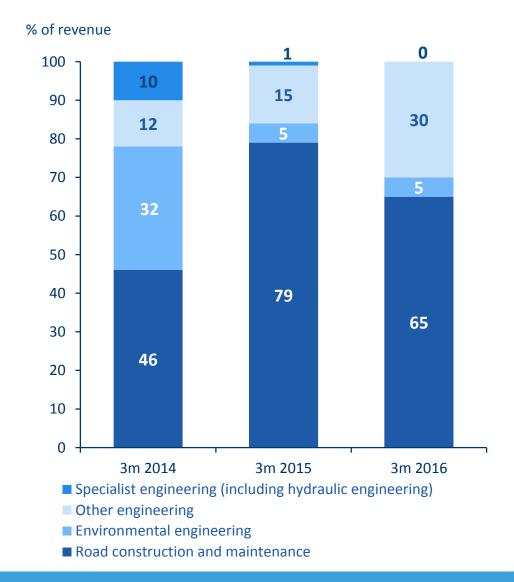
- Compared with the same period last year, the revenue structure of the Buildings segment has changed considerably.
- The largest revenue source was the public buildings subsegment where growth was underpinned by the state's increasing investment in national defence.
- Most of our apartment building revenue resulted from general contracting in Tallinn with additional projects in Kiev and Stockholm.
- The contribution of our own development projects in Tartu (<u>www.tammelinn.ee</u>) and Tallinn (<u>www.magasini.ee</u>) continues to increase as well.
- The volumes of the industrial and warehouse facilities sub-segment grew compared with the same period last year. Private investment in industrial and warehouse buildings has increased.
- The volumes of the commercial buildings sub-segment, which used to dominate the Buildings segment for a long time, declined considerably.





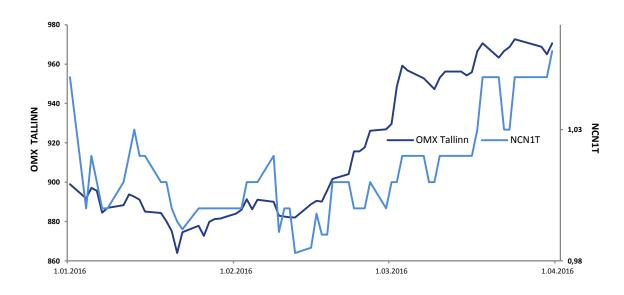
Revenue distribution – infrastructure

- Road construction to remain the main revenue source in the infrastructure segment. Most of the road construction revenue to result from small or mediumsized reconstruction and repair projects.
- In the first quarter of 2016 the main revenue source in the Infrastructure segment was road construction. We continued to deliver road maintenance services in the Järva and Hiiu counties and the Keila and Kose maintenance areas in Harju county.
- The contribution of other engineering (utility network construction) increased compared with a year ago. The contracts secured small and sustained growth of the subsegment unlikely.
- Contraction in the EU support have an adverse impact on environmental engineering volumes. No growth expected in the sub-segment.
- In specialist engineering, no sign of any major hydraulic engineering investments in the current year. The addition of other complex engineering projects also likely to be irregular.





Share and shareholders information



Index/share	1.01.2016	31.03.2016	+/-%
OMX Tallinn	898.99	970.60	7.97%
NCN1T	1.05 EUR	1.06 EUR	0.95%

Largest shareholders of Nordecon AS at 31 March 2016

Shareholder	Number of shares	Ownership interest (%)
AS Nordic Contractors	16,507,464	50.99
Luksusjaht AS	3,967,704	12.26
ING Luxembourg S.A.	2,007,949	6.20
Rondam AS	1,000,000	3.09
SEB Pank AS clients	844,653	2.61
ASM Investments OÜ	519,600	1.60
State Street Bank and Trust Omnibus Account A Fund	447,365	1.38
Ain Tromp	378,960	1.17
SEB Elu- ja Pensionikindlustus AS	257,000	0.79
Genadi Bulatov	250,600	0.77

Shareholder structure of Nordecon AS by ownership interest at 31 March 2016 $\,$

	Number of shareholders	Ownership interest (%)
Shareholders with interest exceeding 5%	3	69.44
Shareholders with interest between 1% and 5%	5	9.85
Shareholders with interest below 1%	1,583	15.71
Holder of own (treasury) shares	1	5.00
Total	1,592	100.00



Contact Information

Nordecon AS

Tel: +372 615 4400 www.nordecon.com Pärnu mnt 158/1 Tallinn 11317 Estonia

Head of Investor Relations **Andri Hõbemägi**Tel: +372 615 4400
andri.hobemagi@nordecon.com