NORDECON

Investor Presentation Q2 2020

STRATEGY OVERVIEW




Business model

Industrial buildings

Public buildings

Residential buildings

Commercial buildings



Other infrastructure Environmental engineering Utility networks Specialist engineering

Pectanst engineern Bridges, viaducts Port construction Rail construction

Road construction and maintenance Road construction Road maintenance



STRATEGIC AGENDA FOR 2019-2022

The Group will grow, mostly organically, with a focus on more efficient use of its existing resources.

In Estonia, we will operate, as market leader, in both the building and infrastructure construction segments.

In Sweden, we will focus on general contracting in Stockholm and the surrounding area.

In Finland, we will focus on general contracting and concrete works in Helsinki and the surrounding area.

In Ukraine, we will focus on general contracting and concrete works, primarily in Kiev and the surrounding area.

Improving profitability through more precise planning of our design and construction operations.

Increasing our design and digitalisation capabilities.

Simplifying and automating work and decision-making processes.

Monitoring the balance between the contract portfolios of different business segments.

Valuing balanced teamwork where youthful energy and drive complement long-term experience.

Noticing and recognising each employee's individual contribution and initiative.

Revenue will grow at least 10% per year.

The contribution of foreign markets will increase to 20% of revenue.

Real estate development revenue will grow to at least 10% of revenue earned in Estonia.

Operating margin per year will be consistently above 3%.

Operating profit per employee will increase to at least 10 thousand euros per year.

On average, at least 30% of profit for the year will be distributed as dividends.

BUSINESS LINES AND MARKETS

ACTIVITIES

FINANCIAL TARGETS



ESTONIAN ACADEMY OF SECURITY SCIENCES

LOCATION Tallinn

CUSTOMER Academy of Security Sciences

Achitekt11 OÜ

CONSTRUCTION PERIOD July 2017 – February 2019

CONTRACTOR Nordecon AS

PROJECT MANAGER Kaido Aunre





PERIOD IN BRIEF

 The Group's revenue for in the first half of 2020 amounted to 136,798 thousand euros, a roughly 36% improvement on the 100,441 thousand euros generated in the first half of 2019. Based on the order book at the end of 2019, revenue growth was entirely expected. Growth was driven by the Buildings segment which increased revenue by 48%. The revenue of the Infrastructure segment remained comparable to the first half of 2019. 	Nordecon ended the first half of 2020 with a gross profit of 6,007 thousand euros (H1 2019: 3,294 thousand euros). The gross margin improved noticeably year on year, rising to 4.4% for the first half (H1 2019: 3.3%) and 5.9% for the second quarter (Q2 2019: 4.9%). Both of our operating segments, Buildings and Infrastructure, earned a profit in the first half and the second quarter of 2020.	The Group's administrative expenses for the first half of 2020 totalled 3,860 thousand euros. Compared to the same period in 2019, administrative expenses increased by around 27% (H1 2019: 3,048 thousand euros). The rise is attributable to growth in personnel expenses and depreciation as well as the fact that Embach Ehitus OÜ became a subsidiary of the Group. The ratio of administrative expenses to revenue (12 months rolling) decreased compared to the same period last year and was 2.8% (H1 2019: 2.9%).
The Group ended the first half of 2020 with an operating profit of 2,013 thousand euros (H1 2019: an operating loss of 205 thousand euros). EBITDA was positive at 3,694 thousand euros (H1 2019: 1,281 thousand euros).	The Group's order book stood at 187,018 thousand euros at 30 June 2020, a 4% increase year on year. In the second quarter, we signed new contracts of 47,850 thousand euros (Q2 2019: 65,901 thousand euros).	In the first half of 2020, operating activities produced a net cash inflow of 1,787 thousand euros (H1 2019: an inflow of 1,502 thousand euros). The key factor that affects operating cash flow is the mismatch between the settlement terms agreed with customers and suppliers.

KOHTLA-JÄRVE STATE GYMNASIUM

LOCATION Kohtla-Järve, Ida-Viru county

CUSTOMER The State Real Estate

achitect. BOA OÜ

CONSTRUCTION PERIOD September 2018 – August 2019

CONTRACTOR Nordecon AS

PROJECT MANAGER Kristo Leede, Marko Mägi



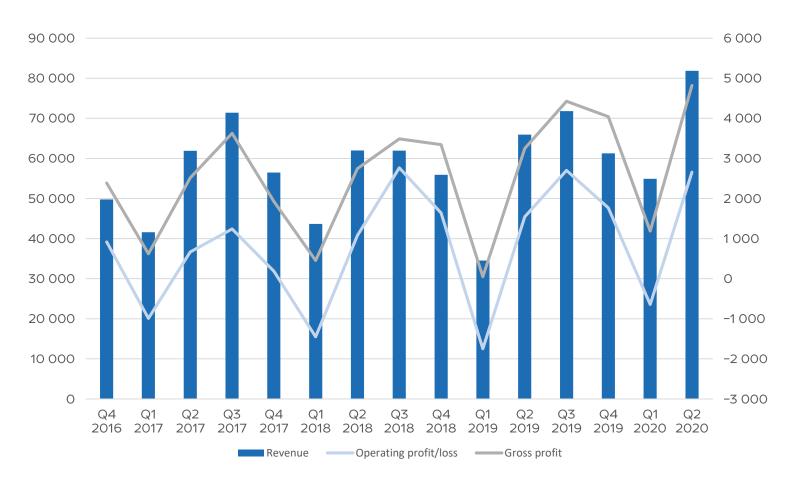
NORDECON

REVENUE AND OPERATING PROFIT

Revenue growth was driven by the Buildings segment which increased revenue by 48%. The revenue of the Infrastructure segment remained comparable to the first half of 2019.

The gross margin of the Buildings segment dropped somewhat to 5.0% for the first half while the Infrastructure segment margin improved from -1.4% to 3.4%.

Figure / Ratio	6M 2018	6M 2019	6M 2020
Revenue (EUR ´000)	105,658	100,441	136,798
Revenue change	2%	-5%	36%
Net profit/loss (EUR ′000)	-524	-574	1,419
Gross margin	3,0%	3,3%	4,4%
EBITDA margin	0,6%	1,3%	2,7%
Net margin	-0,5%	-0,6%	1,0%
Administrative expenses to revenue (12 month rolling)	3,1%	2,9%	2,8%



VESKITAMMI JUNCTION

LOCATION National road no 4, 13.0–13.7 kilometers of the Tallinn-Pärnu-Ikla road

CUSTOMER Road Administration

DESIGNER Reaalprojekt OÜ

CONSTRUCTION PERIOD March 2018 - November 2019

CONTRACTOR Nordecon AS

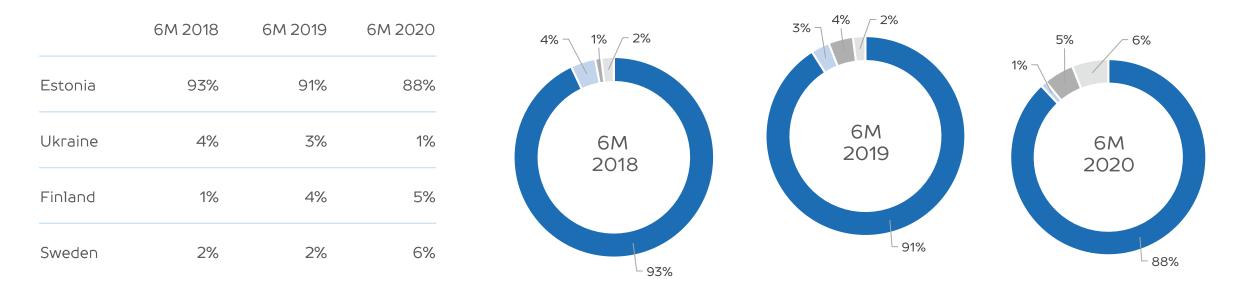
PROJECT MANAGER Madis Padu





Revenue by Geographic Regions

Estonia Ukraine Finland Sweden



The revenue contribution of foreign markets continued to grow. Revenue earned outside Estonia accounted for 12% of total revenue for in the first half of 2020 compared with 9% for the same period in 2019.

The revenue contribution of the Swedish market grew significantly year on year. During the period, we worked in Sweden on three building construction contracts secured as a general contractor and one concrete work subcontract.

Finnish remained revenues stable compared with the same period last year and resulted from concrete works in the revenue decreased. building construction segment.

Revenue generated the in Ukrainian market and its proportionate share in our total



Order book and revenues

The Group's order book stood at 187,018 thousand euros at 30 June 2020, a 4% increase year on year.

At the reporting date, contracts secured by the Buildings segment and the Infrastructure segment accounted for 76% and 24% of the Group's total order book, respectively (30 June 2019: 81% and 19%, respectively).

Compared to 30 June 2019, the order book of the Buildings segment has decreased by around 3% and the order book of the Infrastructure segment has increased by 33%.

In the second quarter, we signed new contracts of 47,850 thousand euros (Q2 2019: 65,901 thousand euros).

300 000 250 000 200 000 150 000 100 000 50 000 0 Q3 Q2 Q3 Q4 Q1 Q2 Q4 Q1 Q2 Q3 Q4 Q1 Q2

Order backlog (quarter end)

2017 2017

ORDER BOOK

professionalism · openness · reliability 11

■ Revenue (TTM)

2017 2018 2018 2018 2018 2019 2019 2019 2019 2020 2020



TU HOSPITAL PARKING GARAGE

LOCATION Tartu

customer Citypark Eesti OÜ

DESIGNER Nordecon Betoon OÜ

CONSTRUCTION PERIOD January 2019 – January 2020

contractor Nordecon Betoon OÜ

PROJECT MANAGER Mihhail Varep



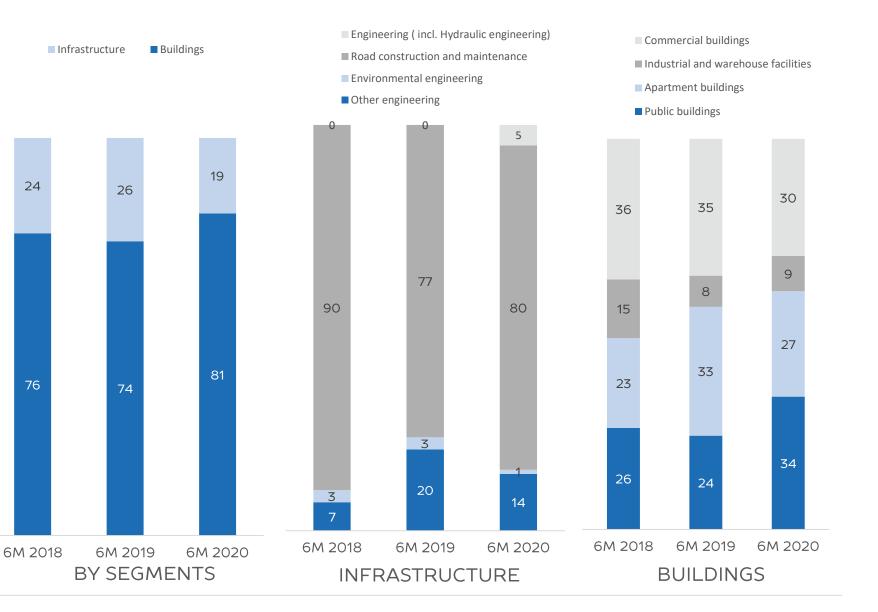


Revenue distribution

In the first half of 2020, our Buildings and Infrastructure segments generated revenue of 112,607 thousand euros and 24,106 thousand euros, respectively. The corresponding figures for in the first half of 2019 were 76,065 thousand euros and 24,213 thousand euros.

All subsegments in the Buildings segment improved their revenue year on year. The strongest revenue contributors were the public buildings, commercial buildings and apartment buildings subsegments while the revenue contribution of the industrial and warehouse facilities subsegment continued to be modest.

Similarly to previous periods, the main revenue source in the Infrastructure segment was road construction and maintenance. A significant share of revenue resulted from the performance of construction contracts secured in 2019.





3 APARTMENT BUILDINGS OF KALDA HOME

LOCATION Tartu

CUSTOMER Nordecon AS

ACHITECT Indrek Näkk

CONSTRUCTION PERIOD September 2018 – October 2019

contractor Embach Ehitus OÜ

PROJECT MANAGER Ahti Kala

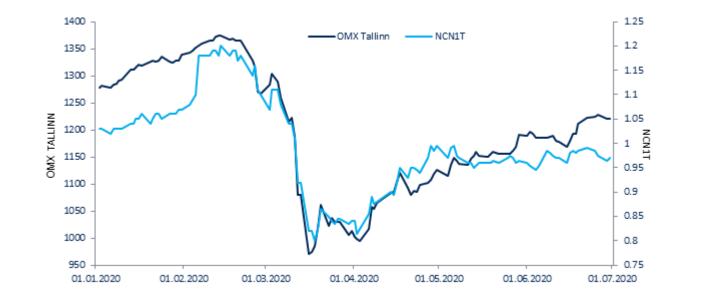




Share and shareholders

Largest shareholders in Nordecon AS at 30 June 2020

	Number of Owr shares inte	
AS Nordic Contractors	17 507 464	54.08
Luksusjaht AS	4 288 403	13.25
SEB Pank AS kliendid 553 188		1.71
Olegs Radcenko	517 029	1.60
Mati Kalme	490 000	1.51
Lembit Talpsepp	349 786	1.08
ASM Investments OÜ SEB Life and Pension Baltic	310 000	0.96
SE Estonian branch	255 000	0.79
Genadi Bulatov Svenska Handelsbanken	250 600	0.77
clients	211 112	0.65



Index/Share	01 January 2020	30 June 2020	+/-
OMX Tallinn	1,279.70	1,219.97	-4.67%
NCN1T	EUR 1.03	EUR 0.97	-5.83%

NORDECON

Nordecon AS Tel: +372 615 4400 www.nordecon.com Toompuiestee 35, Tallinn 10133 Estonia

Head of Investor Relations Andri Hõbemägi Tel: +372 615 4400 andri.hobemagi@nordecon.com

